2022 Q3 Horizons ETFs Sentiment Survey

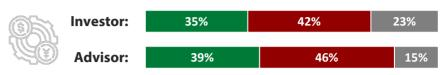
Thank you for participating in the Horizons ETFs Quarterly Sentiment Survey. We hope this will add another useful indicator to your portfolio management toolbox. For more information, please visit HorizonsETFs.com/SentimentSurvey.



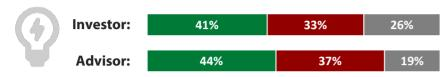
S&P/TSX 60™ Index



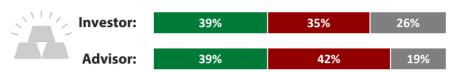
S&P/TSX Capped Financials Index



S&P/TSX Capped Energy Index



S&P/TSX Global Gold Index



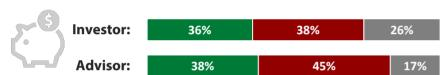
S&P 500[®] Index

Investor:	37%	37%	26%
Advisor:	37%	38%	25%

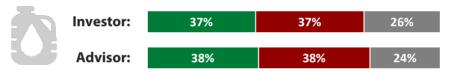
NASDAQ-100® Index



Canadian Dollar vs. U.S. Dollar



Crude Oil



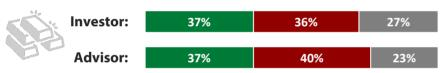
Natural Gas



Gold Bullion



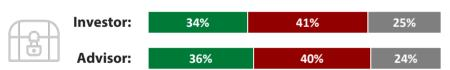
Silver Bullion



MSCI Emerging Market Index



Solactive US 7-10 Year Treasury Bond Index



North American Marijuana Index



North American Psychedelics Index



Bitcoin Price

B	Investor:	38%	35%	27%
	Advisor:	38%	39%	23%

Solactive Global Hydrogen Industry Index

(3)	Investor:	38%	34%	28%
	Advisor:	37%	36%	27%

Solactive Global Lithium Producers Index



Solactive Global Uranium Pure-Play Index

	Investor:	37%	35%	28%
	Advisor:	40%	31%	29%

2022 Q2 Horizons ETFs Sentiment Survey and Quarter-end Performance

Thank you for participating in the Horizons ETFs Quarterly Sentiment Survey. We hope this will add another useful indicator to your portfolio management toolbox. For more information, please visit HorizonsETFs.com/SentimentSurvey.

